

# CQUIN 5<sup>th</sup> Annual Meeting

Virtual: November 16-19, 2021

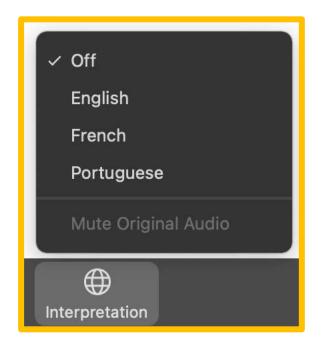
Session 5c: Country Updates from Ghana and Uganda

Wednesday, November 17, 2021



#### Welcome/Bienvenue/Bem-vindos

- Be sure you have selected the language of your choice using the "Interpretation" menu on the bottom of your screen.
- Assurez-vous d'avoir sélectionné la langue de votre choix à l'aide du menu <<Interprétation>> en bas de votre écran Zoom.
- Certifique-se de ter selecionado o idioma à sua escolha usando o menu de interpretação na parte inferior do seu ecrã



## Plenary Moderators



Kafui Senya Lead for HIV/STI, Hepatitis and Tuberculosis WHO, Ghana



Bakashaba Baker Regional Project Manager, Soroti TASO, Uganda

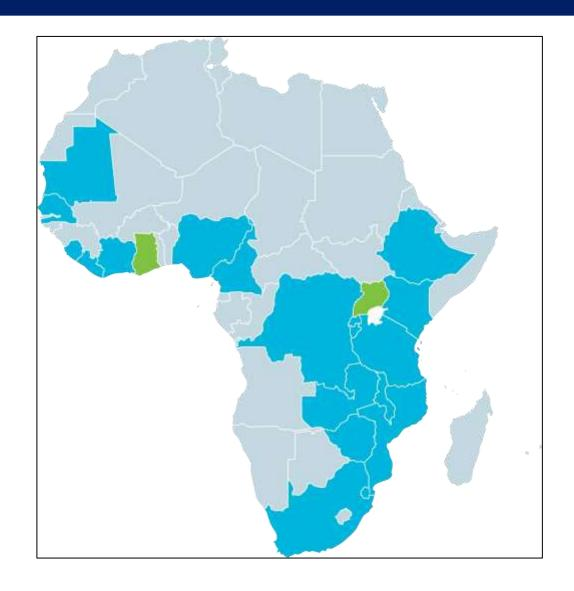
## Framing Remarks



Peter Preko
CQUIN Project Director
ICAP in Eswatini

#### Outline

- Introduction
- Ghana
- Uganda
- Summary



#### Introduction

- The 5<sup>th</sup> annual meeting will highlight 20 member countries who are at different stages of DSD scale-up
- Duration of network countries in CQUIN ranges from 1yr to 5 years
- The different context, strengths, challenges, and resources of network countries provide the perfect environment for learning exchange
- The CQUIN Annual Meeting is an opportunity to share lessons learned and describe change over time
- Each year, country teams complete a standardized online questionnaire which informs our description of their "model mix" and contributes to the CQUIN dashboard

#### DART Model Mix

- CQUIN uses a systematic approach to describe differentiated ART (DART) models
- This enables us to compare DSD across programs and countries
- We consider everyone on ART to be in a differentiated model, including those in "conventional" and more-intensive models
- We categorize less-intensive models for people doing well on ART by location (facility vs. community) and by individual vs. group design

	Individual Models	Group Models
Facility- based	Fast Track ART Refills Appointment Spacing Multi-month Scripting Multi-month Dispensing	Facility-based clubs Facility-based teen clubs
Community-based	Community drug distribution Community ART initiation Mobile outreach Private pharmacies Pick-up points, lockers	Community ART Groups (CAGs) - Peer-led - HCW-led

### DART Model Mix, continued

More-Int	ensive Models					
	Conventional Model					
	Other more-intensive models					
Less-Inte	nsive Models					
	Appointment Spacing (no fast track)					
FBI	Appointment Spacing + Fast Track					
	Other FBI					
	ART Clubs					
FBG	Facility-Based Teen Clubs					
_	Other FBG					
	Outreach					
CBI	Community Drug Distribution					
	Other CBI					
	Community ART Groups (peer-led)					
CBG	Community ART Groups (HCW-led)					
3	Family Model					
	Community-Based Teen Clubs (HCW-led)					

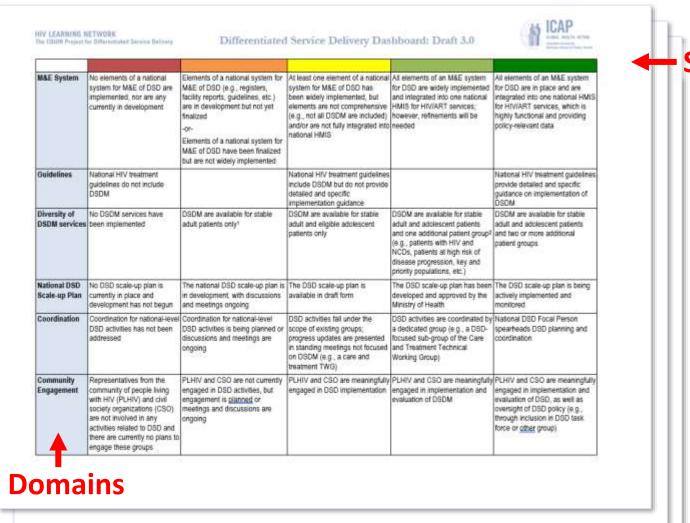
- CQUIN nomenclature includes the conventional model as a type of more-intensive model
- Less-intensive models sub-divided into categories
  - Facility-Based Individual (FBI)
  - Facility-Based Group (FBG)
  - Community-Based Individual (CBI)
  - Community-Based Group (CBG)
- All models can be further defined by quantity of ART provided (e.g., 3- or 6month drug distribution) as applicable.

## Introduction: DSD Program Maturity

The **CQUIN Dashboard** is another way to systematically describe a country's differentiated treatment program

- Uses a capability maturity model
- Includes 13 domains representing necessary components for implementing differentiated ART (DART) services at scale
- Uses 5 stages of maturity represented by a color scale
- Multi-stakeholder country teams stage the country program
   an internal, consultative activity, not an external evaluation

#### The CQUIN Dashboard




**Stages** 


More information and dashboard variants (subnational dashboard, AHD dashboard) available on the CQUIN website:

www.cquin.icap.columbia.edu

#### **COUNTRY PROGRESS UPDATES**

All country presentations are available on the CQUIN website: https://cquin.icap.columbia.edu/



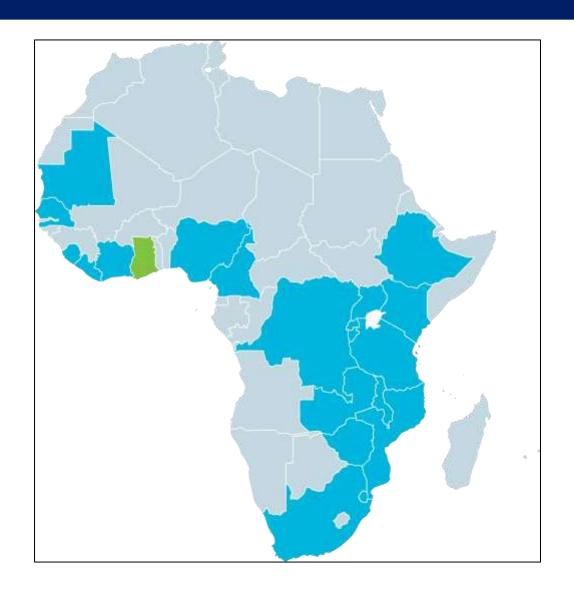






#### Outline

- Introduction
- Ghana
- Uganda
- Summary

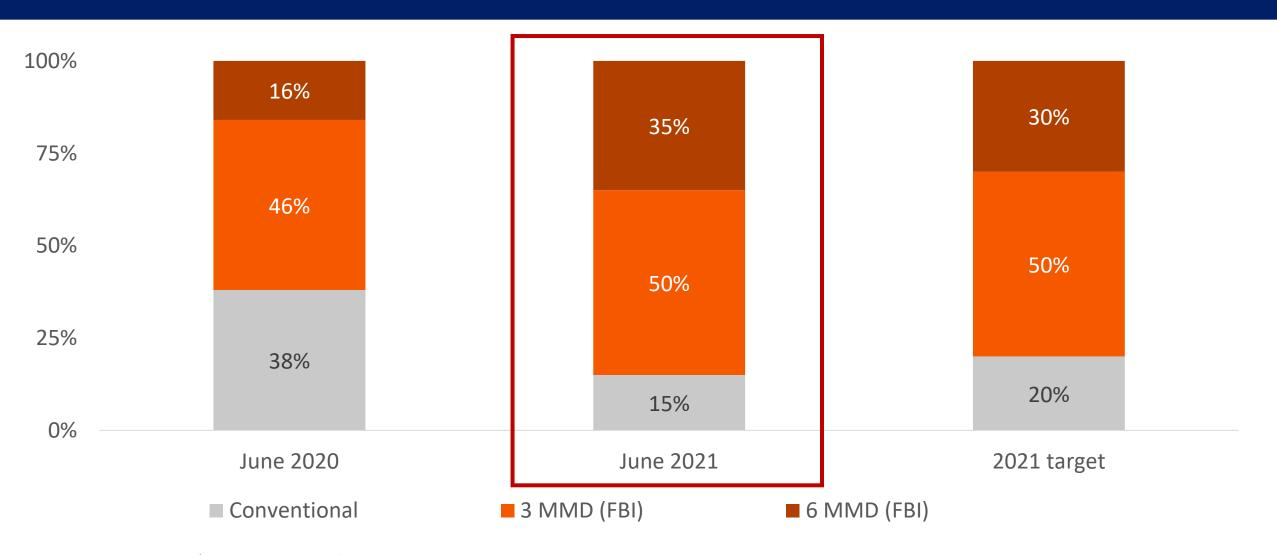




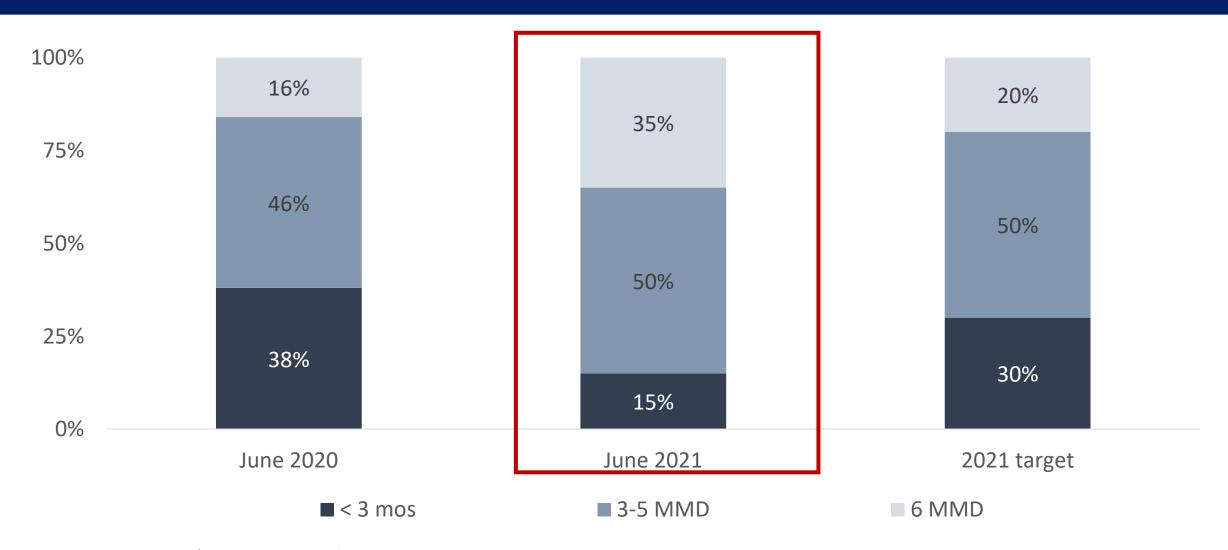
# Ghana - CQUIN Dashboard Changes: 2020 -2021

Domains	2017	2018	2018	2019	2020	2021
Policies						
Guidelines						
Diversity						
Scale-Up Plan						
Coordination						
Community Engagement						
Training						
SOPs/Job Aids						
M&E System						
Facility Coverage*						
Patient Coverage						
Quality						
Impact						

# Ghana: Model mix, June 2020-21 results vs. 2021 targets



#### Ghana: Quantity of ART distributed - MMD



The CQUIN 5<sup>th</sup> Annual Meeting | November 16-19, 2021

#### Ghana: Selected Achievements

- Through the virtual engagements, possible ARVs that would have expired was averted
- Through the virtual engagements, challenges with use of new data tools were sorted
- KP data tools updated to capture differentiated testing data at high yield entry points

## Ghana: Selected Challenges

- People log on to the virtual meetings but are distracted and do not pay attention
- Internet coverage bad in certain locations
- Funding for activities
  - Training more facilities to provide DSD for HIV care
  - Sustained funding for monthly facility meetings
  - Expanding HIVST at the national level

## Ghana: Goals and Targets for 2022

- 90% of people on ART will be in less-intensive DSD treatment models
- Plans for model mix:
  - Scale-up of Teen clubs and Mentor mother clubs
  - Community ART delivery CHAG
- Strengthen one stop services for NCD/HIV at facilities with skilled HCWs
- KP service providers aim to create more safe spaces for KP service delivery
- DSD for AHD being clearly outlined in updated DSD operational manual

#### Outline

- Introduction
- Ghana
- Uganda
- Summary

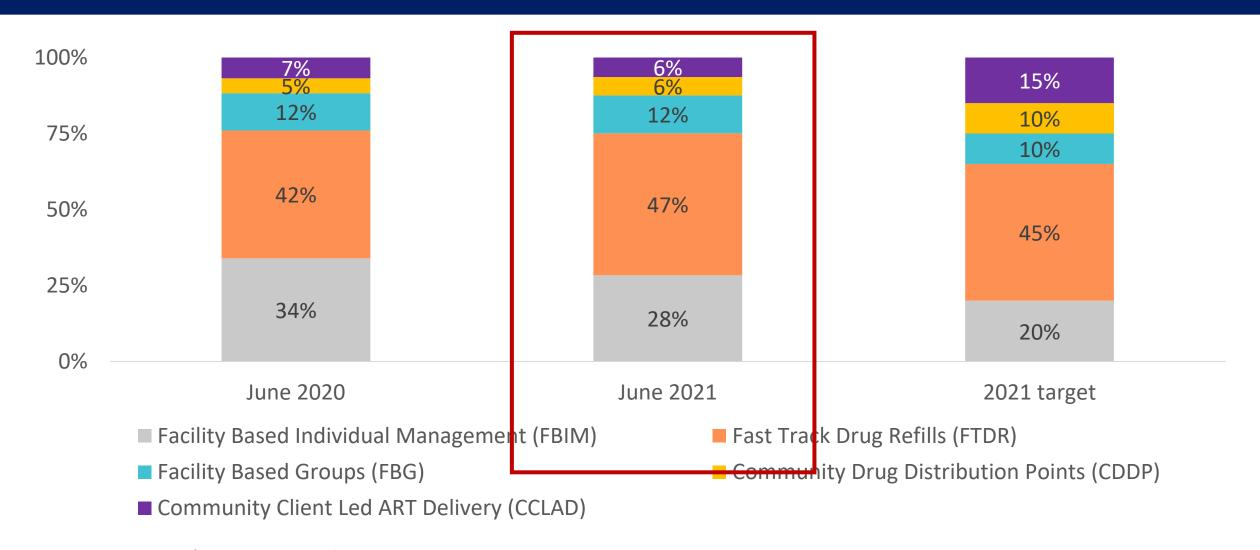




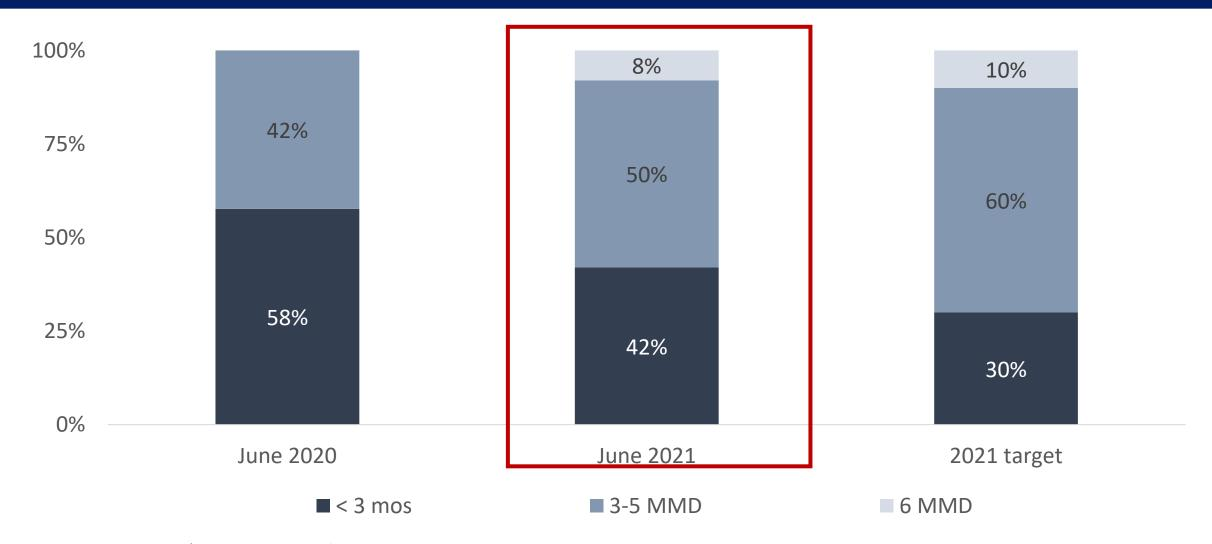
## Uganda - CQUIN Dashboard Changes: 2017-2021

Domain	2017	2018	2018 II	2019	2020	2021
Policies						
Guidelines						
Diversity						
Scale-Up Plan						
Coordination						
Community Engagement						
Training						
SOPs/Job Aids						
M&E System						
Facility Coverage*						
Patient Coverage						
Quality						
Impact						

## Uganda: Differentiated Treatment Model Mix



## Uganda: Quantity of ART distributed - MMD



The CQUIN 5<sup>th</sup> Annual Meeting | November 16-19, 2021

## Uganda: Selected Achievements

- Improved DSD data visualization and utilization
  - Developed a DSD dashboard for visualization of DSD data elements in the Uganda HMIS
  - DPR and DSD learning sessions
- Improved DSD model mix
  - More ROCs on more less intensive models (LIM) than fewer in more intensive models (MIM)
- Developed implementation guidelines and started rollout of Alternative Drug Distribution Points (ADDPs)
  - Decongesting facilities
  - More ROC centered care

## Uganda: Selected Challenges

- Limited funding for DSD capacity building activities
  - DPR, DSD learning sessions
  - Support supervision and mentorships
- Limited integration of DSD M&E components in the national HMIS systems
- Lack of a comprehensive DSD demand generation package

## Uganda: Selected Goals and Targets for 2022

80% of people on ART will be in less-intensive DSD treatment models

- 25% of PLHIV active on ART enrolled into community based DSD treatment models
- Model mix
  - FBIM 10%; FBG 10%; FTDR 55%; CDDP 10%; and CCLAD 15%
- Plan to conduct a comprehensive impact assessment
- Finalize guidelines to integrate NCDs services into less-intensive models

## In Summary...

Shared achievements:

Shared challenges:

Shared 2022 Goals:

#### Panelists/Panélistes/Painelistas



Akosua Baddoo Head of Clinical Care MOH Ghana



Elsie Aye
National President
National Network of Positives
Ghana



Nii Akwei Addo Executive Director EQUIP Health Ghana



Josen Kiggundu Senior Program Officer Ministry of Health Uganda



Stella Kentutsi
Executive Director
NOFOPHANU, Uganda



Joseph Kabanda PHS - Care and Support CDC, Uganda



# CQUIN 5<sup>th</sup> Annual Meeting

Virtual: November 16-19, 2021

Session 6 starts at 10:00am EST/3:00pm West Africa/4:00pm Geneva/5:00pm Pretoria/6:00pm Nairobi

